# **LED Back-lit Panel Light**

## **INSTRUCTION MANUAL**

PLEASE READ INSTRUCTION BEFORE COMMENCING INSTALLATION AND RETAIN FOR FUTURE REFERENCES. ! Electrical products can cause death or injury, or damage to property. If in any doubt about the installation or use of this product, consult a competent electrician

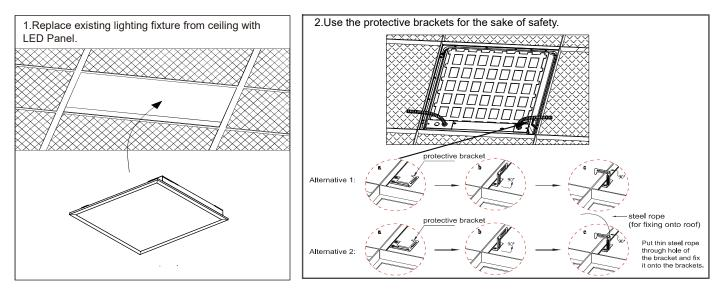
Product Model	Power	Working Current	Input Voltage	Luminous Efficacy	ССТ	Viewing Angle	Ra	PF	Dimmable	Warranty
CLP12-2X2-BLS-35W-TUN	25W/30W/35W	0.385A	AC100-277V	125lm/W	3500К   4000К   5000К	120°	≥80	≥0.9	0-10V	5 years
CLP12-2X2-BLS-40W-TUN	30W/35W/40W	0.44A								
CLP12-1X4-BLS-35W-TUN	25W/30W/35W	0.385A								
CLP12-1X4-BLS-40W-TUN	30W/35W/40W	0.44A								
CLP12-2X4-BLS-40W-TUN	30W/35W/40W	0.44A								
CLP12-2X4-BLS-50W-TUN	30W/40W/50W	0.55A								

Note: Above is the normal parameters, the following functions can be achieved according to customers requests. UGR<19

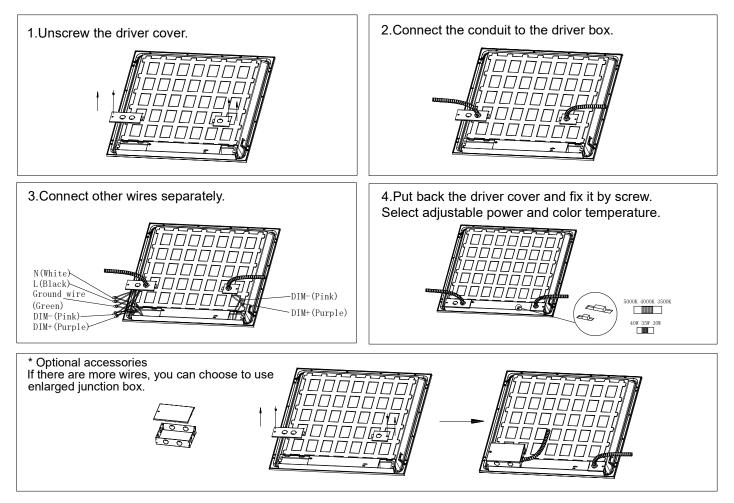
#### Warning

- \* LED Panels are not suitable for using in wet loations
- \* Please keep the LED Panel away from any corrosive substance, and please use dry cloth when you clean it
- \* LED Panel can only be installed by a qualified electrician.
- \* Before installation or maintenance, please disconnect the power to prevent electric shock.

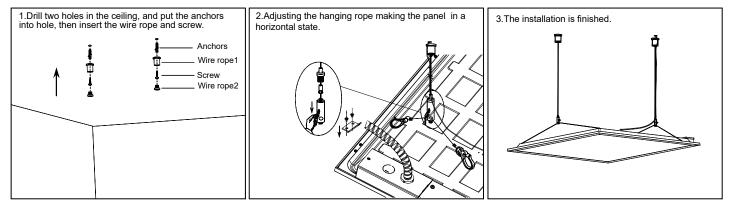
#### **Recessed Installation**



### Installation Guide



#### Suspension kit Installation



Note: 2\*2/1\*4/2\*4ft: 2 pcs suspension kits needed for installation.

The Installation must be carried out by a qualified electrician.